#### HIGHLIGHTS OF PRESCRIBING INFORMATION These highlights do not include all the information needed to use KISQALI safely and effectively. See full prescribing information for KISQALI. KISQALI<sup>®</sup> (ribociclib) tablets, for oral use

Initial U.S. Approval: 2017

RECENT MAJOR CHANGES	RECENT MAJOR CHANGES				
Indications and Usage (1)	7/2018				
Dosage and Administration (2.1, 2.2)	7/2018				
Warnings and Precautions (5.1, 5.2, 5.3, 5.4)	7/2018				

-----INDICATIONS AND USAGE------KISOALI is a kinase inhibitor indicated in combination with:

- an aromatase inhibitor for the treatment of pre/perimenopausal or postmenopausal women with hormone receptor (HR)-positive, human epidermal growth factor receptor 2 (HER2)-negative advanced or metastatic breast cancer, as initial endocrine-based therapy; or
- fulvestrant for the treatment of postmenopausal women with HR-positive, HER2-negative advanced or metastatic breast cancer, as initial endocrine based therapy or following disease progression on endocrine therapy. (1)

-----DOSAGE AND ADMINISTRATION------KISQALI tablets are taken orally with or without food in combination with an aromatase inhibitor or fulvestrant. (2)

- Recommended starting dose: 600 mg orally (three 200 mg tablets) taken once daily with or without food for 21 consecutive days followed by 7 days off treatment. (2.1)
- Dose interruption, reduction, and/or discontinuation may be required based on individual safety and tolerability. (2.2)

-----DOSAGE FORMS AND STRENGTHS------

• Tablets: 200 mg (3)

-----CONTRAINDICATIONS------None. (4)

-----WARNINGS AND PRECAUTIONS------

• QT interval prolongation: Monitor electrocardiograms (ECGs) and electrolytes prior to initiation of treatment with KISQALI. Repeat ECGs at approximately Day 14 of the first cycle and at the beginning of the second cycle, and as clinically indicated. Monitor electrolytes at the beginning of each cycle for 6 cycles, and as clinically indicated. Avoid using KISQALI with drugs known to prolong QT interval and/or strong CYP3A inhibitors. (2.2, 5.1, 7.1, 7.4)

#### FULL PRESCRIBING INFORMATION: CONTENTS\* INDICATIONS AND USAGE 1

- DOSAGE AND ADMINISTRATION 2
  - Dosing and Administration 2.1
  - Dose Modifications 2.2
- DOSAGE FORMS AND STRENGTHS 3
- CONTRAINDICATIONS 4
- 5 WARNINGS AND PRECAUTIONS
  - 5.1 OT Interval Prolongation
    - 5.2 Increased QT Prolongation with Concomitant Use of Tamoxifen
    - 5.3 Hepatobiliary Toxicity
    - 5.4 Neutropenia
    - 5.5 Embryo-Fetal Toxicity

#### ADVERSE REACTIONS 6

- 6.1 Clinical Trial Experience
- DRUG INTERACTIONS 7
  - 7.1 Drugs That May Increase Ribociclib Plasma Concentrations
  - 7.2 Drugs That May Decrease Ribociclib Plasma Concentrations
  - 7.3 Effect of KISQALI on Other Drugs
  - 7.4 Drugs That Prolong the OT Interval
- USE IN SPECIFIC POPULATIONS 8

- Increased OT Prolongation with Concomitant Use of Tamoxifen: KISOALI • is not indicated for concomitant use with tamoxifen. (5.2)
- Hepatobiliary Toxicity: Increases in serum transaminase levels have been observed. Perform Liver Function Tests (LFTs) before initiating treatment with KISQALI. Monitor LFTs every 2 weeks for the first 2 cycles, at the beginning of each subsequent 4 cycles, and as clinically indicated. (2.2, 5.3)
- Neutropenia: Perform Complete Blood Count (CBC) before initiating therapy with KISQALI. Monitor CBC every 2 weeks for the first 2 cycles, at the beginning of each subsequent 4 cycles, and as clinically indicated. (2.2, 5.4)
- Embryo-Fetal Toxicity: Can cause fetal harm. Advise patients of potential risk to a fetus and to use effective contraception during therapy. (5.5, 8.1, 8.3)

-----ADVERSE REACTIONS------Most common adverse reactions (incidence  $\geq 20\%$ ) are neutropenia, nausea, infections, fatigue, diarrhea, leukopenia, vomiting, alopecia, headache, constipation, rash and cough. (6)

#### To report SUSPECTED ADVERSE REACTIONS, contact Novartis Pharmaceuticals Corporation at 1-888-669-6682 or FDA at 1-800-FDA-1088 or www.fda.gov/medwatch.

-----DRUG INTERACTIONS------

- CYP3A4 Inhibitors: Avoid concomitant use of KISQALI with strong CYP3A inhibitors. If strong inhibitors cannot be avoided, reduce KISQALI dose. (2.2, 7.1)
- CYP3A4 Inducers: Avoid concomitant use of KISQALI with strong CYP3A inducers. (7.2)
- CYP3A substrates: The dose of sensitive CYP3A substrates with narrow therapeutic indices may need to be reduced when given concurrently with KISQALI. (7.3)
- Drugs known to prolong QT Interval: Avoid concomitant use of drugs known to prolong QT interval such as anti-arrhythmic medicines. (7.4)

------USE IN SPECIFIC POPULATIONS------Lactation: Advise not to breastfeed. (8.2)

See 17 for PATIENT COUNSELING INFORMATION and FDAapproved patient labeling.

#### Revised: 7/2018

- 8.1 Pregnancy 8.2 Lactation
- 8.3 Females and Males of Reproductive Potential
- 8.4 Pediatric Use
- 8.5 Geriatric Use
- 8.6 Hepatic Impairment
- Renal Impairment 8.7
- **OVERDOSAGE**
- 10 DESCRIPTION 11
- CLINICAL PHARMACOLOGY 12
- Mechanism of Action 12.1
  - 12.2 Pharmacodynamics
  - Pharmacokinetics 12.3
- 13 NONCLINICAL TOXICOLOGY
  - Carcinogenesis, Mutagenesis, Impairment of Fertility 13.1 Animal Toxicology and/or Pharmacology 13.2
- 14 CLINICAL STUDIES
- 16 HOW SUPPLIED/STORAGE AND HANDLING
- PATIENT COUNSELING INFORMATION 17

\*Sections or subsections omitted from the full prescribing information are not listed.

# FULL PRESCRIBING INFORMATION

# 1 INDICATIONS AND USAGE

KISQALI is indicated in combination with:

- an aromatase inhibitor for the treatment of pre/perimenopausal or postmenopausal women, with hormone receptor (HR)-positive, human epidermal growth factor receptor 2 (HER2)-negative advanced or metastatic breast cancer, as initial endocrine-based therapy; or
- fulvestrant for the treatment of postmenopausal women with HR-positive, HER2-negative advanced or metastatic breast cancer, as initial endocrine based therapy or following disease progression on endocrine therapy.

# 2 DOSAGE AND ADMINISTRATION

# 2.1 Dosing and Administration

The recommended dose of KISQALI is 600 mg (three 200 mg film-coated tablets) taken orally, once daily for 21 consecutive days followed by 7 days off treatment resulting in a complete cycle of 28 days. KISQALI can be taken with or without food [see Clinical Pharmacology (12.3)].

When given with KISQALI, refer to the Full Prescribing Information for the recommended dose of the aromatase inhibitor being used.

When given with KISQALI, the recommended dose of fulvestrant is 500 mg administered on Days 1, 15, 29, and once monthly thereafter. Please refer to the Full Prescribing Information of fulvestrant.

Pre/perimenopausal women treated with the combination KISQALI plus an aromatase inhibitor or fulvestrant should be treated with a luteinizing hormone-releasing hormone (LHRH) agonist according to current clinical practice standards.

Patients should take their dose of KISQALI at approximately the same time each day, preferably in the morning.

If the patient vomits after taking the dose, or misses a dose, no additional dose should be taken that day. The next prescribed dose should be taken at the usual time. KISQALI tablets should be swallowed whole (tablets should not be chewed, crushed or split prior to swallowing). No tablet should be ingested if it is broken, cracked, or otherwise not intact.

# 2.2 Dose Modifications

# **Dose Modifications for Adverse Reactions**

The recommended dose modifications for adverse reactions are listed in Table 1.

#### **Table 1: Recommended Dose Modification for Adverse Reactions**

Level	KISQALI	
	Dose	Number of Tablets
Starting dose	600 mg/day	three 200 mg tablets
First dose reduction	400 mg/day	two 200 mg tablets
Second dose reduction	200 mg/day*	one 200 mg tablet
	200 mg/day is required, discontinue	č

Tables 2, 3, 4 and 5 summarize recommendations for dose interruption, reduction, or discontinuation of KISQALI in the management of specific adverse reactions. Dose modification of KISQALI is recommended based on individual safety and tolerability.

	Grade 1 or 2 (ANC 1000/mm <sup>3</sup> - < LLN)	<b>Grade 3</b> (ANC 500 - < 1000/mm <sup>3</sup> )	Grade 3 febrile* neutropenia	<b>Grade 4</b> (ANC < 500/mm <sup>3</sup> )			
Neutropenia	No dose adjustment is required.	Dose interruption until recovery to Grade $\leq 2$ . Resume KISQALI at the same dose level. If toxicity recurs at Grade 3, dose interruption until recovery, then resume KISQALI at the next lower dose level.	Dose interruption until recovery of neutropenia to Grade ≤ 2. Resume KISQALI at the next lower dose level.	Dose interruption until recovery to Grade ≤ 2. Resume KISQALI at the next lower dose level.			
	Perform Complete Blood Counts (CBC) before initiating treatment with KISQALI.						
	Monitor CBC every 2 w and as clinically indicat	weeks for the first 2 cycles ed.	, at the beginning of eac	h subsequent 4 cycles,			
*Grade 3 neutropenia w	ith single episode of fever > 3	38.3°C (or) above 38°C for n	nore than one hour and/or o	concurrent infection.			
Grading according to C	TCAE Version 4.03. CTCAE	= Common Terminology Cr	iteria for Adverse Events.				
ANC = absolute neutrop	hil count; LLN = lower limit	of normal					

Grade 4 (> 20 x ULN)

Discontinue

**KISQALI** 

discontinue KISQALI.

#### **Table 2: Dose Modification and Management for Neutropenia**

	Grade 1 (> ULN – 3 x ULN)	Grade 2 (> 3 to 5 x ULN)	Grade 3 (> 5 to 20 x ULN)
AST and/or ALT elevations from baseline*, WITHOUT increase	No dose adjustment is required.	<u>Baseline* at &lt; Grade 2:</u> Dose interruption until recovery to $\leq$ baseline grade, then resume	Dose interruption until recovery to ≤ baseline* grade, then resume at next lower dose level.
in total bilirubin		KISQALI at same dose	If Grade 3 recurs,

level. If Grade 2 recurs,

resume KISQALI at next

#### Table 3: Dose Modification and Management for Hepatobiliary Toxicity

	lower dose level.
	Baseline* at Grade 2: No dose interruption.
Combined elevations in AST and/or ALT WITH total bilirubin increase, in the absence of cholestasis	If patients develop ALT and/or AST > 3 x ULN along with total bilirubin > 2 x ULN irrespective of baseline grade, discontinue KISQALI.
	Tests (LFTs) before initiating treatment with KISQALI.

Monitor LFTs every 2 weeks for the first 2 cycles, at the beginning of each subsequent 4 cycles, and as clinically indicated.

If Grade  $\geq 2$  abnormalities are noted, more frequent monitoring is recommended.

\*Baseline = prior to treatment initiation.

Grading according to CTCAE Version 4.03.

ULN = upper limit of normal

above 2 x ULN

AST = aspartate aminotransferase; ALT = alanine aminotransferase

#### Table 4: Dose Modification and Management for QT Prolongation

ECGs with QTcF* > 480	Interrupt KISQALI treatment
ms	• If QTcF prolongation resolves to < 481 ms, resume treatment at the next lower dose level;
	• If $QTcF \ge 481$ ms recurs, interrupt dose until QTcF resolves to < 481 ms; then resume KISQALI at next lower dose level.
ECGs with QTcF > 500	• Interrupt KISQALI treatment if QTcF greater than 500 ms
ms	• If QTcF prolongation resolves to < 481 ms, resume treatment at the next lower dose level.
	Permanently discontinue KISQALI if QTcF interval prolongation is either greater than 500 ms or greater than 60 ms change from baseline AND associated with any of the following:
	Torsades de Pointes, polymorphic ventricular tachycardia, unexplained syncope, or signs/symptoms of serious arrhythmia.
	A shall be a share a shirt in the formation of the share

Electrocardiograms (ECGs) should be assessed prior to initiation of treatment.

Repeat ECGs at approximately Day 14 of the first cycle and at the beginning of the second cycle, and as clinically indicated.

In case of (QTcF) prolongation at any given time during treatment, more frequent ECG monitoring is recommended. \*QTcF = QT interval corrected by Fridericia's formula

# Table 5: Dose Modification and Management for Other Toxicities\*

	Grade 1 or 2	Grade 3	Grade 4
Other Toxicities	No dose adjustment is required. Initiate appropriate medical therapy and monitor as	Dose interruption until recovery to Grade $\leq 1$ then resume KISQALI at same dose level.	Discontinue KISQALI
	clinically indicated.	If Grade 3 recurs, resume KISQALI at the next lower dose level.	

\*Excluding neutropenia, hepatobiliary toxicity and QT interval prolongation.

Grading according to CTCAE Version 4.03.

Refer to the Full Prescribing Information for the coadministered aromatase inhibitor or fulvestrant for dose modification guidelines in the event of toxicity and other relevant safety information.

# Dose Modification for Use with Strong CYP3A Inhibitors

Avoid concomitant use of KISQALI with strong CYP3A inhibitors and consider an alternative concomitant medication with less potential for CYP3A inhibition [see Drug Interactions (7.1)]. If a strong CYP3A inhibitor must be coadministered, reduce the KISQALI dose to 400 mg once daily. If the strong inhibitor is discontinued, change the KISQALI dose (after at least 5 half-lives of the strong CYP3A inhibitor) to the dose used prior to the initiation of the strong CYP3A inhibitor [see Drug Interactions (7.1) and Clinical Pharmacology (12.3)].

# **Dose Modification for Hepatic Impairment**

No dose adjustment is necessary in patients with mild hepatic impairment (Child-Pugh class A). The recommended starting dose is 400 mg KISQALI once daily for patients with moderate (Child-Pugh class B) and severe hepatic impairment (Child-Pugh class C) [see Use in Specific Populations (8.6) and Clinical Pharmacology (12.3)].

Review the Full Prescribing Information for the coadministered aromatase inhibitor or fulvestrant for dose modifications related to hepatic impairment.

# **Dose Modification for Renal Impairment**

No dose adjustment is necessary in patients with mild or moderate renal impairment. The recommended starting dose is 200 mg KISQALI once daily for patients with severe renal impairment [see Use in Specific Populations (8.7) and Clinical Pharmacology (12.3)].

# **3 DOSAGE FORMS AND STRENGTHS**

Tablet: 200 mg ribociclib (equivalent to 254.40 mg ribociclib succinate)

Film coated, light greyish violet, round, curved with beveled edges, debossed with "RIC" on one side and "NVR" on the other side.

# 4 **CONTRAINDICATIONS**

None.

# 5 WARNINGS AND PRECAUTIONS

# 5.1 QT Interval Prolongation

KISQALI has been shown to prolong the QT interval in a concentration-dependent manner [see Clinical Pharmacology (12.2)]. Based on the observed QT prolongation during treatment, KISQALI may require dose interruption, reduction or discontinuation as described in Table 4 [see Dosage and Administration (2.2) and Drug Interactions (7.4)].

Across MONALEESA-2, MONALEESA-7, and MONALEESA-3 in patients with advanced or metastatic breast cancer who received the combination of KISQALI plus an aromatase inhibitor or fulvestrant, 14 out of 1054 patients (1%) had a > 500 ms post-baseline QTcF value, and 59 out of 1054 patients (6%) had a > 60 ms increase from baseline in QTcF intervals.

These ECG changes were reversible with dose interruption and the majority occurred within the first four weeks of treatment. There were no reported cases of Torsades de Pointes.

In MONALEESA-2, on the KISQALI plus letrozole treatment arm, there was one (0.3%) sudden death in a patient with Grade 3 hypokalemia and Grade 2 QT prolongation. No cases of sudden death were reported in MONALEESA-7 or MONALEESA-3 [see Adverse Reactions (6)].

Assess ECG prior to initiation of treatment. Initiate treatment with KISQALI only in patients with QTcF values less than 450 ms. Repeat ECG at approximately Day 14 of the first cycle and the beginning of the second cycle, and as clinically indicated.

Monitor serum electrolytes (including potassium, calcium, phosphorous and magnesium) prior to the initiation of treatment, at the beginning of the first 6 cycles, and as clinically indicated. Correct any abnormality before starting KISQALI therapy *[see Dosage and Administration (2.2)]*.

Avoid the use of KISQALI in patients who already have or who are at significant risk of developing QT prolongation, including patients with:

- long QT syndrome
- uncontrolled or significant cardiac disease including recent myocardial infarction, congestive heart failure, unstable angina and bradyarrhythmias
- electrolyte abnormalities

Avoid using KISQALI with drugs known to prolong QT interval and/or strong CYP3A inhibitors as this may lead to prolongation of the QTcF interval.

# 5.2 Increased QT Prolongation with Concomitant Use of Tamoxifen

KISQALI is not indicated for concomitant use with tamoxifen. In MONALEESA-7, the observed mean QTcF increase from baseline was > 10 ms higher in the tamoxifen plus placebo subgroup compared with the non-steroidal aromatase inhibitors (NSAI) plus placebo subgroup. In the placebo arm, an increase of > 60 ms from baseline occurred in 6/90 (7%) of patients receiving tamoxifen, and in no patients receiving an NSAI. An increase of > 60 ms from baseline in the QTcF interval was observed in 14/87 (16%) of patients in the KISQALI and tamoxifen combination and in 18/245 (7%) of patients receiving KISQALI plus an NSAI [see Clinical Pharmacology (12.2)].

# 5.3 Hepatobiliary Toxicity

In MONALEESA-2, MONALEESA-7 and MONALEESA-3, increases in transaminases were observed. Across all studies, Grade 3 or 4 increases in ALT (10% vs. 2%) and AST (7% vs. 2%) were reported in the KISQALI and placebo arms, respectively.

Among the patients who had Grade  $\geq$  3 ALT/AST elevation, the median time-to-onset was 85 days for the KISQALI plus aromatase inhibitor or fulvestrant treatment group. The median time to resolution to Grade  $\leq$  2 was 22 days in the KISQALI plus aromatase inhibitor or fulvestrant treatment group. In MONALEESA-2 and MONALEESA-3, concurrent elevations in ALT or AST greater than three times the ULN and total bilirubin greater than two times the ULN, with normal alkaline phosphatase, in the absence of cholestasis occurred in 6 (1%) patients and all patients recovered after discontinuation of KISQALI. No cases occurred in MONALEESA-7.

Perform LFTs before initiating therapy with KISQALI. Monitor LFTs every 2 weeks for first 2 cycles, at the beginning of each subsequent 4 cycles, and as clinically indicated [see Dosage and Administration (2.2)].

Based on the severity of the transaminase elevations, KISQALI may require dose interruption, reduction, or discontinuation as described in Table 3 (Dose Modification and Management for Hepatobiliary Toxicity) [see Dosage and Administration (2.2)]. Recommendations for patients who have elevated AST/ALT Grade  $\geq$  3 at baseline have not been established.

# 5.4 Neutropenia

In MONALEESA-2, MONALEESA-7 and MONALEESA-3, neutropenia was the most frequently reported adverse reaction (74%), and a Grade 3/4 decrease in neutrophil count (based on laboratory findings) was reported in 58% of patients receiving KISQALI plus an aromatase inhibitor or fulvestrant. Among the patients who had Grade 2, 3, or 4 neutropenia, the median time to Grade  $\geq 2$  neutropenia was 16 days. The median time to resolution of Grade  $\geq 3$  (to normalization or Grade < 3) was 12 days in the KISQALI plus aromatase inhibitor or fulvestrant treatment group. Febrile neutropenia was reported in 1% of patients receiving KISQALI plus an aromatase inhibitor or fulvestrant. Treatment discontinuation due to neutropenia was 0.8%.

Perform CBC before initiating therapy with KISQALI. Monitor CBC every 2 weeks for the first 2 cycles, at the beginning of each subsequent 4 cycles, and as clinically indicated.

Based on the severity of the neutropenia, KISQALI may require dose interruption, reduction or discontinuation as described in Table 2 [see Dosage and Administration (2.2)].

# 5.5 Embryo-Fetal Toxicity

Based on findings from animal studies and the mechanism of action, KISQALI can cause fetal harm when administered to a pregnant woman. In animal reproduction studies, administration of ribociclib to pregnant rats and rabbits during organogenesis caused embryo-fetal toxicities at maternal exposures that were 0.6 and 1.5 times the human clinical exposure, respectively, based on area under the curve (AUC). Advise pregnant women of the potential risk to a fetus. Advise women of reproductive potential to use effective contraception during therapy with KISQALI and for at least 3 weeks after the last dose [see Use in Specific Population (8.1, 8.3) and Clinical Pharmacology (12.1)].

# 6 ADVERSE REACTIONS

The following adverse reactions are discussed in greater detail in other sections of the labeling:

- QT Interval Prolongation [see Warnings and Precautions (5.1, 5.2)]
- Hepatobiliary Toxicity [see Warnings and Precautions (5.3)]
- Neutropenia [see Warnings and Precautions (5.4)]

# 6.1 Clinical Trial Experience

Because clinical trials are conducted under widely varying conditions, adverse reaction rates observed in the clinical trials of a drug cannot be directly compared to rates in the clinical trials of another drug and may not reflect the rates observed in practice.

# MONALEESA-2: KISQALI in combination with Letrozole

Postmenopausal women with HR-positive, HER2-negative advanced or metastatic breast cancer for initial endocrine based therapy

The safety data reported below are based on MONALEESA-2, a clinical study of 668 postmenopausal women receiving KISQALI plus letrozole or placebo plus letrozole. The median duration of exposure to KISQALI plus letrozole was 13 months with 58% of patients exposed for  $\geq$  12 months.

Dose reductions due to adverse reactions (ARs) occurred in 45% of patients receiving KISQALI plus letrozole and in 3% of patients receiving placebo plus letrozole. Among patients receiving KISQALI plus letrozole, 7% were reported to have permanently discontinued both KISQALI and letrozole and 7% were reported to have permanently discontinued KISQALI alone due to ARs. Among patients receiving placebo plus letrozole, 2% were reported to have permanently discontinued both and 0.9% were reported to have permanently discontinued placebo alone due to ARs. Adverse reactions leading to treatment discontinuation of KISQALI in patients receiving KISQALI plus letrozole were ALT increased (4%), AST increased (3%), vomiting (2%). Antiemetics and antidiarrhea medications were used to manage symptoms as clinically indicated.

On-treatment deaths, regardless of causality, were reported in three cases (0.9%) of KISQALI plus letrozole treated patients vs. one case (0.3%) of placebo plus letrozole treated patients. Causes of death on KISQALI plus letrozole included one case each of the following: progressive disease, death (cause unknown), and sudden death (in the setting of Grade 3 hypokalemia and Grade 2 QT prolongation).

The most common ARs (reported at a frequency  $\geq 20\%$  on the KISQALI arm and  $\geq 2\%$  higher than placebo) were neutropenia, nausea, fatigue, diarrhea, leukopenia, alopecia, vomiting, constipation, headache, and back pain.

The most common Grade 3/4 ARs (reported at a frequency  $\geq 5\%$ ) were neutropenia, leukopenia, abnormal liver function tests, and lymphopenia.

In MONALEESA-2, syncope occurred in 9 patients (3%) in the KISQALI plus letrozole arm vs. 3 (1%) in placebo plus letrozole arm.

Adverse reactions and laboratory abnormalities occurring in patients in MONALEESA-2 are listed in Table 6 and Table 7, respectively.

# Table 6: Adverse Reactions Occurring in $\geq$ 10% and $\geq$ 2% higher than Placebo Arm in MONALEESA-2 (All Grades)

	KIS	SQALI + letr	ozole	Pla	cebo + letro	ozole
		N = 334			N = 330	
	All Grades	Grade 3	Grade 4	All Grades	Grade 3	Grade 4
Adverse drug reactions	%	%	%	%	%	%
Infections and Infestations						
Urinary tract infection	11	1	0	8	0	0
Blood and lymphatic system	disorders					
Neutropenia	75	50	10	5	1	0
Leukopenia	33	20	1	1	< 1	0
Anemia	18	1	< 1	5	1	0
Lymphopenia	11	6	1	2	1	0
Metabolism and nutrition dis	sorders					
Decreased appetite	19	2	0	15	< 1	0
Nervous system disorders						
Headache	22	< 1	0	19	< 1	0
Insomnia	12	< 1	0	9	0	0
Respiratory, thoracic and me	ediastinal di	isorders				
Dyspnea	12	1	0	9	1	0
Musculoskeletal and connect	ive tissue di	isorders				
Back pain	20	2	0	18	< 1	0
Gastrointestinal disorders						
Nausea	52	2	0	29	1	0
Diarrhea	35	1	0	22	1	0
Vomiting	29	4	0	16	1	0
Constipation	25	1	0	19	0	0
Stomatitis	12	< 1	0	7	0	0

Abdominal pain	11	1	0	8	0	0			
Skin and subcutaneous tissue disorders									
Alopecia	33	0	0	16	0	0			
Rash	17	1	0	8	0	0			
Pruritus	14	1	0	6	0	0			
General disorders and admin	istration sit	e conditions	5						
Fatigue	37	2	< 1	30	1	0			
Pyrexia	13	< 1	0	6	0	0			
Edema peripheral	12	0	0	10	0	0			
Investigations									
Abnormal liver function tests <sup>1</sup>	18	8	2	6	2	0			
Grading according to CTCAE 4.03 <sup>1</sup> abnormal liver function tests: AL		0.			· ·				

#### Table 7: Laboratory Abnormalities Occurring in ≥ 10% of Patients in MONALEESA-2

	KISQALI + letrozole			Placebo + letrozole			
		N = 334			N = 330		
	All Grades	Grade 3	Grade 4	All Grades	Grade 3	Grade 4	
Laboratory parameters	%	%	%	%	%	%	
HEMATOLOGY							
Leukocyte count decreased	93	31	3	29	1	< 1	
Neutrophil count decreased	93	49	11	24	1	< 1	
Hemoglobin decreased	57	2	0	26	1	0	
Lymphocyte count decreased	51	12	2	22	3	1	
Platelet count decreased	29	1	< 1	6	0	< 1	
CHEMISTRY							
Alanine aminotransferase increased	46	8	2	36	1	0	
Aspartate aminotransferase increased	44	6	1	32	2	0	
Creatinine increased	20	1	0	6	0	0	
Phosphorous decreased	13	5	1	4	1	0	
Potassium decreased	11	1	1	7	1	0	

#### **MONALEESA-7: KISQALI in combination with an Aromatase Inhibitor**

*Pre/perimenopausal patients with HR-positive, HER2-negative advanced or metastatic breast cancer for initial endocrine based therapy* 

MONALEESA-7 was conducted in 672 pre/perimenopausal patients with HR-positive, HER2-negative advanced or metastatic breast cancer receiving either KISQALI plus a non-steroidal aromatase inhibitor (NSAI) or tamoxifen plus goserelin or placebo plus NSAI or tamoxifen plus goserelin. The median duration of exposure on the KISQALI arm was 15.2 months with 66% of patients exposed for  $\geq$  12 months. The safety data reported below are based on 495 pre/perimenopausal patients receiving KISQALI plus NSAI plus goserelin or placebo plus NSAI plus goserelin.

Dose reductions due to ARs occurred in 33% of patients receiving KISQALI plus NSAI plus goserelin, and in 4% of patients receiving placebo plus NSAI plus goserelin. Among patients receiving KISQALI plus NSAI, 3% were reported to have permanently discontinued both KISQALI and NSAI and 3% were reported to have permanently discontinued KISQALI alone due to ARs. Among patients receiving placebo plus NSAI, 2% were reported to have permanently discontinued both and 0.8% were reported to have permanently discontinued placebo alone due to ARs. Adverse reactions leading to treatment discontinuation on KISQALI in patients receiving KISQALI plus NSAI (as compared to the placebo arm) were ALT increased (2% vs. 0.8%), AST increased (2% vs. 0.8%), drug-induced liver injury (1% vs. 0.4%).

The most common ARs (reported at a frequency  $\geq 20\%$  on the KISQALI arm and  $\geq 2\%$  higher than placebo) were neutropenia, infections, leukopenia, arthralgia, nausea, and alopecia. The most common Grade 3/4 ARs (reported at a frequency  $\geq 5\%$ ) were neutropenia, leukopenia, and abnormal liver function tests. See Table 8 below.

Adverse reactions and laboratory abnormalities occurring in patients in MONALEESA-7 are listed in Table 8 and Table 9, respectively.

All Grades)	KISQAL	I + NSAI + g	oserelin	Placebo	) + NSAI + ;	goserelin
		N = 248			N = 247	
	All Grades	Grade 3	Grade 4	All Grades	Grade 3	Grade 4
Adverse drug reactions	%	%	%	%	%	%
Infections and Infestations						
Infections <sup>1</sup>	35	2	0	24	< 1	0
Blood and lymphatic system	disorders					
Neutropenia	78	55	10	7	2	< 1
Leukopenia	29	13	< 1	3	< 1	0
Anemia	19	3	0	8	1	0
Respiratory, thoracic and me	ediastinal disor	ders				
Cough	15	0	0	10	0	0
Musculoskeletal and connect	ive tissue disor	ders				
Arthralgia	33	< 1	0	29	1	0
Gastrointestinal disorders						
Nausea	31	0	0	20	0	0
Constipation	16	0	0	12	0	0
Stomatitis	10	0	0	8	< 1	0
Skin and subcutaneous tissue	e disorders					
Alopecia	21	0	0	13	0	0
Rash	17	< 1	0	9	0	0
Pruritus	10	0	0	4	0	0
General disorders and admir	nistration site c	onditions				
Pyrexia	17	< 1	0	6	0	0
Pain in extremity	10	0	0	8	1	0
Investigations						
Alanine aminotransferase increased	13	5	0	9	1	0
Aspartate aminotransferase increased	13	4	0	10	1	0

Table 8: Adverse Reactions Occurring in  $\geq$  10% and  $\geq$  2% higher than Placebo Arm in MONALEESA-7 (NSAI)(All Grades)

Grading according to CTCAE 4.03 (Common Terminology Criteria for Adverse Events)

<sup>1</sup>Infections: urinary tract infections; respiratory tract infections; gastroenteritis; sepsis (< 1%).

Additional adverse reactions in MONALEESA-7 for patients receiving KISQALI plus NSAI included asthenia (12%), thrombocytopenia (9%), dry skin (8%), oropharyngeal pain (7%), dyspepsia (5%), lacrimation increased (4%), dry eye (4%), vitiligo (3%), hypocalcemia, (2%), blood bilirubin increased (1%) and syncope (0.4%).

	KISQALI + NSAI + goserelin			Placebo + NSAI + goserelin			
		$\mathbf{N} = 248$			$\mathbf{N}=247$		
	All Grades	Grade 3	Grade 4	All Grades	Grade 3	Grade 4	
Laboratory parameters	%	%	%	%	%	%	
HEMATOLOGY							
Leukocyte count decreased	93	34	2	30	< 1	< 1	
Neutrophil count decreased	92	54	9	27	2	0	
Hemoglobin decreased	84	2	0	51	< 1	0	
Lymphocyte count decreased	55	12	2	18	2	< 1	
Platelet count decreased	26	< 1	0	9	0	< 1	
CHEMISTRY							
Alanine aminotransferase increased	33	6	0	31	1	< 1	
Aspartate aminotransferase increased	37	5	0	35	1	< 1	
Creatinine increased	21	2	< 1	20	< 1	< 1	
Phosphorous decreased	14	2	0	11	< 1	< 1	
Potassium decreased	11	< 1	< 1	14	< 1	< 1	
Gamma-glutamyl transferase increased	42	5	2	42	8	1	
Glucose serum decreased	10	< 1	0	10	< 1	0	

#### Table 9: Laboratory Abnormalities Occurring in ≥ 10% of Patients in MONALEESA-7

# MONALEESA-3: KISQALI in combination with Fulvestrant

Postmenopausal patients with HR-positive, HER2-negative advanced or metastatic breast cancer for initial endocrine based therapy or after disease progression on endocrine therapy

The safety data reported below are based on MONALEESA-3, a clinical study of 724 postmenopausal women receiving KISQALI plus fulvestrant or placebo plus fulvestrant. The median duration of exposure to KISQALI plus fulvestrant was 15.8 months with 58% of patients exposed for  $\geq$  12 months.

Dose reductions due to ARs occurred in 32% of patients receiving KISQALI plus fulvestrant and in 3% of patients receiving placebo plus fulvestrant. Among patients receiving KISQALI plus fulvestrant, 8% were reported to have permanently discontinued both KISQALI and fulvestrant and 9% were reported to have discontinued KISQALI alone due to ARs. Among patients receiving placebo plus fulvestrant, 4% were reported to have permanently discontinued both and 2% were reported to have discontinued placebo alone due to ARs. Adverse reactions leading to treatment discontinuation of KISQALI in patients receiving KISQALI plus fulvestrant (as compared to the placebo arm) were ALT increased (5% vs. 0%), AST increased (3% vs. 0.6%), and vomiting (1% vs. 0%).

The most common ARs (reported at a frequency  $\geq 20\%$  on the KISQALI arm and  $\geq 2\%$  higher than placebo) were neutropenia, infections, leukopenia, cough, nausea, diarrhea, vomiting, constipation, pruritus, and rash. The most common Grade 3/4 ARs (reported at a frequency  $\geq 5\%$ ) were neutropenia, leukopenia, infections, and abnormal liver function tests. See Table 10.

Adverse reactions and laboratory abnormalities occurring in patients in MONALEESA-3 are listed in Table 10 and Table 11, respectively.

	KIS	KISQALI + fulvestrant			Placebo + fulvestrant		
		N = 483			N = 241		
	All Grades	Grade 3	Grade 4	All Grades	Grade 3	Grade 4	
Adverse drug reactions	%	%	%	%	%	%	
Infections and Infestatio	ns						
Infections <sup>1</sup>	42	5	0	30	2	0	
Blood and lymphatic sys	tem disorders						
Neutropenia	69	46	7	2	0	0	
Leukopenia	27	12	< 1	< 1	0	0	
Anemia	17	3	0	5	2	0	
Metabolism and nutritio	n disorders						
Decreased appetite	16	< 1	0	13	0	0	
Nervous system disorder	S						
Dizziness	13	< 1	0	8	0	0	
Respiratory, thoracic an	d mediastinal d	isorders					
Cough	22	0	0	15	0	0	
Dyspnea	15	1	< 1	12	2	0	
Gastrointestinal disorde	rs						
Nausea	45	1	0	28	< 1	0	
Diarrhea	29	< 1	0	20	< 1	0	
Vomiting	27	1	0	13	0	0	
Constipation	25	< 1	0	12	0	0	
Abdominal pain	17	1	0	13	< 1	0	
Skin and subcutaneous t	issue disorders						
Alopecia	19	0	0	5	0	0	
Pruritus	20	< 1	0	7	0	0	
Rash	23	< 1	0	7	0	0	
General disorders and a	dministration si	ite condition	5				
Edema peripheral	15	0	0	7	0	0	
Pyrexia	11	< 1	0	7	0	0	
Investigations							
Alanine aminotransfe	15	7	2	5	< 1	0	
Aspartate aminotransfe increased Grading according to CTCA	13	5	1	5	< 1	0	

Table 10: Adverse Reactions Occurring in  $\geq$  10% and  $\geq$  2% higher than Placebo Arm in MONALEESA-3 (All<br/>Grades)

<sup>1</sup>Infections: urinary tract infections; respiratory tract infections; gastroenteritis; sepsis (< 1%).

Additional adverse reactions in MONALEESA-3 for patients receiving KISQALI plus fulvestrant included asthenia (14%), dyspepsia (10%), thrombocytopenia (9%) dry skin (8%), dysgeusia (7%), dry mouth (5%), vertigo (5%), dry eye (5%), lacrimation increased (4%), erythema (4%), hypocalcemia (4%), blood bilirubin increased (1%), and syncope (1%).

	nalities Occurring in ≥ 10% of Pat KISQALI + fulvestrant			Placebo + fulvestrant		
	N = 483			N = 241		
	All Grades	Grade 3	Grade 4	All Grades	Grade 3	Grade 4
Laboratory parameters	%	%	%	%	%	%
HEMATOLOGY						
Leukocyte count decreased	95	25	< 1	26	< 1	0
Neutrophil count decreased	92	46	7	21	< 1	0
Hemoglobin decreased	60	4	0	35	3	0
Lymphocyte count decreased	69	14	1	35	4	< 1
Platelet count decreased	33	< 1	1	11	0	0
CHEMISTRY						
Creatinine increased	65	< 1	< 1	33	< 1	0
Gamma-glutamyl transferase increased	52	6	1	49	8	2
Aspartate aminotransferase increased	49	5	2	43	3	0
Alanine aminotransferase increased	44	8	3	37	2	0
Glucose serum decreased	23	0	0	18	0	0
Phosphorous decreased	18	5	0	8	< 1	0
Albumin decreased	12	0	0	8	0	0

# Table 11: Laboratory Abnormalities Occurring in ≥ 10% of Patients in MONALEESA-3

#### 7 DRUG INTERACTIONS

#### 7.1 Drugs That May Increase Ribociclib Plasma Concentrations

#### CYP3A4 Inhibitors

Coadministration of a strong CYP3A4 inhibitor (ritonavir) increased ribociclib exposure in healthy subjects by 3.2-fold *[see Clinical Pharmacology (12.3)]*. Avoid concomitant use of strong CYP3A inhibitors (e.g., boceprevir, clarithromycin, conivaptan, grapefruit juice, indinavir, itraconazole, ketoconazole, lopinavir/ritonavir, nefazodone, nelfinavir, posaconazole, ritonavir, saquinavir, and voriconazole) and consider alternative concomitant medications with less potential for CYP3A inhibition.

If coadministration of KISQALI with a strong CYP3A inhibitor cannot be avoided, reduce the dose of KISQALI to 400 mg once daily [see Dosage and Administration (2.2)].

Instruct patients to avoid grapefruit or grapefruit juice, which are known to inhibit cytochrome CYP3A enzymes and may increase the exposure to ribociclib [see Patient Counseling Information (17)].

#### 7.2 Drugs That May Decrease Ribociclib Plasma Concentrations

#### CYP3A4 Inducers

Coadministration of a strong CYP3A4 inducer (rifampin) decreased the plasma exposure of ribociclib in healthy subjects by 89% [see Clinical Pharmacology (12.3)]. Avoid concomitant use of strong CYP3A inducers and consider an alternate concomitant medication with no or minimal potential to induce CYP3A (e.g., phenytoin, rifampin, carbamazepine and St John's Wort (Hypericum perforatum)).

#### 7.3 Effect of KISQALI on Other Drugs

#### CYP3A Substrates with Narrow Therapeutic Index

Coadministration of midazolam (a sensitive CYP3A4 substrate) with multiple doses of KISQALI (400 mg) increased the midazolam exposure by 3.8-fold in healthy subjects, compared with administration of midazolam alone *[see Clinical Pharmacology (12.3)]*. KISQALI given at the clinically relevant dose of 600 mg is predicted to increase the midazolam AUC by 5.2-fold. Therefore, caution is recommended when KISQALI is administered with CYP3A substrates with a narrow therapeutic index. The dose of a sensitive CYP3A substrate with a narrow therapeutic index, including but not

limited to alfentanil, cyclosporine, dihydroergotamine, ergotamine, everolimus, fentanyl, pimozide, quinidine, sirolimus and tacrolimus, may need to be reduced as ribociclib can increase their exposure.

# 7.4 Drugs That Prolong the QT Interval

Avoid coadministration of KISQALI with medicinal products with a known potential to prolong QT such as antiarrhythmic medicines (including, but not limited to amiodarone, disopyramide, procainamide, quinidine and sotalol), and other drugs that are known to prolong the QT interval (including, but not limited to, chloroquine, halofantrine, clarithromycin, haloperidol, methadone, moxifloxacin, bepridil, pimozide and ondansetron) [see Warnings and Precautions (5.1) and Clinical Pharmacology (12.3)].

# 8 USE IN SPECIFIC POPULATIONS

# 8.1 Pregnancy

# **Risk Summary**

Based on findings from animal studies and the mechanism of action, KISQALI can cause fetal harm when administered to a pregnant woman [see Clinical Pharmacology (12.1)].

There are no available human data informing the drug-associated risk. In animal reproduction studies, administration of ribociclib to pregnant animals during organogenesis resulted in increased incidences of postimplantation loss and reduced fetal weights in rats and increased incidences of fetal abnormalities in rabbits at exposures 0.6 or 1.5 times the exposure in humans, respectively, at the highest recommended dose of 600 mg/day based on AUC (*see Data*). Advise pregnant women of the potential risk to a fetus.

The background risk of major birth defects and miscarriage for the indicated population is unknown. However, the background risk of major birth defects is 2%-4% and of miscarriage is 15%-20% of clinically recognized pregnancies in the U.S. general population.

# <u>Data</u>

# Animal Data

In embryo-fetal development studies in rats and rabbits, pregnant animals received oral doses of ribociclib up to 1000 mg/kg/day and 60 mg/kg/day, respectively, during the period of organogenesis.

In rats, 300 mg/kg/day resulted in reduced maternal body weight gain and reduced fetal weights accompanied by skeletal changes related to the lower fetal weights. There were no significant effects on embryo-fetal viability or fetal morphology at 50 or 300 mg/kg/day.

In rabbits at doses  $\geq$  30 mg/kg/day, there were adverse effects on embryo-fetal development including increased incidences of fetal abnormalities (malformations and external, visceral and skeletal variants) and fetal growth (lower fetal weights). These findings included reduced/small lung lobes, additional vessel on the descending aorta, additional vessel on the aortic arch, small eyes, diaphragmatic hernia, absent accessory lobe or (partly) fused lung lobes, reduced/small accessory lung lobe, extra/rudimentary 13<sup>th</sup> ribs, misshapen hyoid bone, bent hyoid bone alae, and reduced number of phalanges in the pollex. There was no evidence of increased incidence of embryo-fetal mortality. There was no maternal toxicity observed at 30 mg/kg/day.

At 300 mg/kg/day in rats and 30 mg/kg/day in rabbits, the maternal systemic exposures (AUC) were approximately 0.6 and 1.5 times, respectively, the exposure in patients at the highest recommended dose of 600 mg/day.

# 8.2 Lactation

# Risk Summary

It is not known if ribociclib is present in human milk. There are no data on the effects of ribociclib on the breastfed infant or on milk production. Ribociclib and its metabolites readily passed into the milk of lactating rats. Because of the potential for serious adverse reactions in breastfed infants from KISQALI, advise lactating women not to breastfeed while taking KISQALI and for at least 3 weeks after the last dose.

# <u>Data</u>

In lactating rats administered a single dose of 50 mg/kg, exposure to ribociclib was 3.56-fold higher in milk compared to maternal plasma.

# 8.3 Females and Males of Reproductive Potential

# Pregnancy Testing

Based on animal studies, KISQALI can cause fetal harm when administered to a pregnant woman [see Use in Specific Populations (8.1)]. Females of reproductive potential should have a pregnancy test prior to starting treatment with KISQALI.

# **Contraception**

# Females

Based on animal studies, KISQALI can cause fetal harm when administered to a pregnant woman [see Use in Specific Populations (8.1)]. Advise females of reproductive potential to use effective contraception (methods that result in less than 1% pregnancy rates) during treatment with KISQALI and for at least 3 weeks after the last dose.

# Infertility

Based on animal studies, KISQALI may impair fertility in males of reproductive potential [see Nonclinical Toxicology (13.1)].

# 8.4 Pediatric Use

The safety and efficacy of KISQALI in pediatric patients has not been established.

# 8.5 Geriatric Use

Of 334 patients who received KISQALI in MONALEESA-2, 150 patients (45%) were  $\geq$  65 years of age and 35 patients (11%) were  $\geq$  75 years of age. Of 484 patients who received KISQALI in MONALEESA-3, 226 patients (47%) were  $\geq$  65 years of age and 65 patients (14%) were  $\geq$  75 years of age. No overall differences in safety or effectiveness of KISQALI were observed between these patients and younger patients.

# 8.6 Hepatic Impairment

No dose adjustment is necessary in patients with mild hepatic impairment (Child-Pugh A). A reduced starting dose of 400 mg is recommended in patients with moderate (Child-Pugh B) and severe hepatic impairment (Child-Pugh C) *[see Dosage and Administration (2.2)]*. Based on a pharmacokinetic trial in patients with hepatic impairment, mild hepatic impairment had no effect on the exposure of ribociclib. The mean exposure for ribociclib was increased less than 2-fold in patients with moderate (geometric mean ratio [GMR]: 1.44 for  $C_{max}$ ; 1.28 for AUC<sub>inf</sub>) and severe (GMR: 1.32 for  $C_{max}$ ; 1.29 for AUC<sub>inf</sub>) hepatic impairment *[see Clinical Pharmacology (12.3)]*.

# 8.7 Renal Impairment

Based on a population pharmacokinetic analysis, no dose adjustment is necessary in patients with mild (60 mL/min/ $1.73m^2 \le estimated$  glomerular filtration rate (eGFR) < 90 mL/min/ $1.73m^2$ ) or moderate (30 mL/min/ $1.73m^2 \le eGFR < 60 mL/min/<math>1.73m^2$ ) renal impairment. Based on a renal impairment study in healthy subjects and non-cancer subjects with severe renal impairment (eGFR 15 to < 30 mL/min/ $1.73m^2$ ), a starting dose of 200 mg is recommended. KISQALI has not been studied in breast cancer patients with severe renal impairment [see Dosage and Administration (2.2) and Clinical Pharmacology (12.3)].

# 10 OVERDOSAGE

There is limited experience with reported cases of overdose with KISQALI in humans. General symptomatic and supportive measures should be initiated in all cases of overdose where necessary.

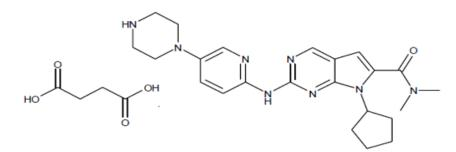
# 11 DESCRIPTION

KISQALI (ribociclib) is a kinase inhibitor.

The chemical name of ribociclib succinate is: Butanedioic acid—7-cyclopentyl-*N*,*N*-dimethyl-2-{[5-(piperazin-1-yl) pyridin-2-yl]amino}-7*H*-pyrrolo[2,3-*d*]pyrimidine-6-carboxamide (1/1).

Ribociclib succinate is a light yellow to yellowish brown crystalline powder. The molecular formula for ribociclib succinate is  $C_{23}H_{30}N_8O \cdot C_4H_6O_4$  and the molecular weight is 552.64 g/mol (*Free base: 434.55 g/mol*).

The chemical structure of ribociclib is shown below:



KISQALI film-coated tablets are supplied for oral use and contain 200 mg of ribociclib free base (equivalent to 254.40 mg ribociclib succinate). The tablets also contain colloidal silicon dioxide, crospovidone, hydroxypropylcellulose, magnesium stearate and microcrystalline cellulose. The film-coating contains iron oxide black, iron oxide red, lecithin (soya), polyvinyl alcohol (partially hydrolysed), talc, titanium dioxide, and xanthan gum as inactive ingredients.

# 12 CLINICAL PHARMACOLOGY

# 12.1 Mechanism of Action

Ribociclib is an inhibitor of cyclin-dependent kinase (CDK) 4 and 6. These kinases are activated upon binding to D-cyclins and play a crucial role in signaling pathways which lead to cell cycle progression and cellular proliferation. The cyclin D-CDK4/6 complex regulates cell cycle progression through phosphorylation of the retinoblastoma protein (pRb).

*In vitro*, ribociclib decreased pRb phosphorylation leading to arrest in the G1 phase of the cell cycle and reduced cell proliferation in breast cancer cell lines. *In vivo*, treatment with single agent ribociclib in a rat xenograft model with human tumor cells led to decreased tumor volumes, which correlated with inhibition of pRb phosphorylation. In studies using patient-derived estrogen receptor positive breast cancer xenograft models, combination of ribociclib and antiestrogen (e.g., letrozole) resulted in increased tumor growth inhibition compared to each drug alone. Additionally, the combination of ribociclib and fulvestrant resulted in tumor growth inhibition in an estrogen receptor positive breast cancer xenograft model.

# 12.2 Pharmacodynamics

#### Cardiac Electrophysiology

Serial, triplicate ECGs were collected following a single dose and at steady-state to evaluate the effect of ribociclib on the QTcF interval in patients with advanced cancer. A pharmacokinetic-pharmacodynamic analysis included a total of 997 patients treated with ribociclib at doses ranging from 50 to 1200 mg. The analysis suggested that ribociclib causes concentration-dependent increases in the QTcF interval. The estimated mean change from baseline in QTcF for KISQALI 600 mg in combination with aromatase inhibitors or fulvestrant was 22.0 ms (90% CI: 20.6, 23.4) and 23.7 ms (90% CI: 22.3, 25.1), respectively, and was 34.7 ms (90% CI: 31.6, 37. 8) in combination with tamoxifen at the geometric mean  $C_{max}$  at steady-state [see Warnings and Precautions (5.1, 5.2)].

# 12.3 Pharmacokinetics

Ribociclib exhibited over-proportional increases in exposure (peak plasma concentrations ( $C_{max}$ ) and area under the time concentration curve (AUC)) across the dose range of 50 mg to 1200 mg following both single dose and repeated doses. Following repeated 600 mg once daily administration, steady-state was generally achieved after 8 days and ribociclib accumulated with a geometric mean accumulation ratio of 2.51 (range: 0.972 to 6.40).

# Absorption

The time to reach  $C_{max}$  ( $T_{max}$ ) following ribociclib administration was between 1 and 4 hours.

*Food Effect:* Compared to the fasted state, oral administration of a single 600 mg dose of KISQALI film-coated tablet with a high-fat, high-calorie meal (approximately 800 to 1000 calories with ~50% calories from fat, ~35% calories from carbohydrates, and ~15% calories from protein) had no effect on the rate and extent of absorption of ribociclib ( $C_{max}$  GMR: 1.00; 90% CI: 0.898, 1.11; AUC<sub>inf</sub> GMR: 1.06; 90% CI: 1.01, 1.12).

## **Distribution**

Binding of ribociclib to human plasma proteins *in vitro* was approximately 70% and independent of concentration (10 to 10,000 ng/mL). Ribociclib was equally distributed between red blood cells and plasma with a mean in vivo blood-to-plasma ratio of 1.04. The apparent volume of distribution at steady-state (Vss/F) was 1090 L based on population PK analysis.

#### Metabolism

*In vitro* and *in vivo* studies indicated ribociclib undergoes extensive hepatic metabolism mainly via CYP3A4 in humans. Following oral administration of a single 600 mg dose of radio-labeled ribociclib to humans, the primary metabolic pathways for ribociclib involved oxidation (dealkylation, C and/or N-oxygenation, oxidation (-2H)) and combinations thereof. Phase II conjugates of ribociclib Phase I metabolites involved N-acetylation, sulfation, cysteine conjugation, glycosylation and glucuronidation. Ribociclib was the major circulating drug-derived entity in plasma (44%). The major circulating metabolites included metabolite M13 (CCI284, N-hydroxylation), M4 (LEQ803, N-demethylation), and M1 (secondary glucuronide), each representing an estimated 9%, 9%, and 8% of total radioactivity, and 22%, 20%, and 18% of ribociclib exposure. Clinical activity (pharmacological and safety) of ribociclib was due primarily to parent drug, with negligible contribution from circulating metabolites.

Ribociclib was extensively metabolized with unchanged drug accounting for 17% and 12% in feces and urine, respectively. Metabolite LEQ803 was a significant metabolite in excreta and represented approximately 14% and 4% of the administered dose in feces and urine, respectively. Numerous other metabolites were detected in both feces and urine in minor amounts ( $\leq$  3% of the administered dose).

#### Elimination

The geometric mean plasma effective half-life (based on accumulation ratio) was 32.0 hours (63% CV) and the geometric mean apparent oral clearance (CL/F) was 25.5 L/hr (66% CV) at steady-state at 600 mg in patients with advanced cancer. The geometric mean apparent plasma terminal half-life (t ½) of ribociclib ranged from 29.7 to 54.7 hours and geometric mean CL/F of ribociclib ranged from 39.9 to 77.5 L/hr at 600 mg across studies in healthy subjects.

Ribociclib is eliminated mainly via feces, with a small contribution of the renal route. In 6 healthy male subjects, following a single oral dose of radio-labeled ribociclib, 92% of the total administered radioactive dose was recovered within 22 days; feces was the major route of excretion (69%), with 23% of the dose recovered in urine.

# Specific Populations

#### Patients with Hepatic Impairment

Based on a pharmacokinetic trial in patients with hepatic impairment, mild (Child-Pugh class A) hepatic impairment had no effect on the exposure of ribociclib. The mean exposure for ribociclib was increased less than 2-fold in patients with moderate (Child-Pugh class B; geometric mean ratio [GMR]: 1.44 for  $C_{max}$ ; 1.28 for AUC<sub>inf</sub>) and severe (Child-Pugh class C; GMR: 1.32 for  $C_{max}$ ; 1.29 for AUC<sub>inf</sub>) hepatic impairment. Based on a population pharmacokinetic analysis that included 160 patients with normal hepatic function and 47 patients with mild hepatic impairment, mild hepatic impairment had no effect on the exposure of ribociclib, further supporting the findings from the dedicated hepatic impairment study.

#### Patients with Renal Impairment

Mild (60 mL/min/ $1.73m^2 \le eGFR < 90 mL/min/<math>1.73m^2$ ) and moderate (30 mL/min/ $1.73m^2 \le eGFR < 60 mL/min/<math>1.73m^2$ ) renal impairment had no effect on the exposure of ribociclib based on a population PK analysis.

The effect of renal impairment on the pharmacokinetics of ribociclib was assessed in a renal impairment study in noncancer subjects with normal renal function (eGFR  $\geq$  90 mL/min/1.73 m<sup>2</sup>), severe renal impairment (eGFR 15 to < 30 mL/min/1.73 m<sup>2</sup>), and End Stage Renal Disease (ESRD; eGFR <15 mL/min/1.73 m<sup>2</sup>). In subjects with severe renal impairment, AUC<sub>inf</sub> increased by 1.96 fold, and C<sub>max</sub> increased by 1.51 fold compared to subjects with normal renal function.

#### Effect of Age, Weight, Gender, and Race

Population PK analysis showed that there are no clinically relevant effects of age, body weight, gender, or race on the systemic exposure of ribociclib.

## **Drug Interaction Studies**

#### Drugs That Affect Ribociclib Plasma Concentrations

*CYP3A Inhibitors:* A drug interaction trial in healthy subjects was conducted with ritonavir (a strong CYP3A inhibitor). Compared to ribociclib alone, ritonavir (100 mg twice a day for 14 days) increased ribociclib  $C_{max}$  and AUC<sub>inf</sub> by 1.7-fold and 3.2-fold, respectively, following a single 400 mg ribociclib dose.  $C_{max}$  and AUC for LEQ803 (a prominent metabolite of LEE011, accounting for less than 10% of parent exposure) decreased by 96% and 98%, respectively. A moderate CYP3A4 inhibitor (erythromycin) is predicted to increase ribociclib  $C_{max}$  and AUC by 1.3-fold and 1.9-fold, respectively.

*CYP3A Inducers:* A drug interaction trial in healthy subjects was conducted with rifampicin (a strong CYP3A4 inducer). Compared to ribociclib alone, rifampicin (600 mg daily for 14 days) decreased ribociclib  $C_{max}$  and AUC<sub>inf</sub> by 81% and 89%, respectively, following a single 600 mg ribociclib dose. LEQ803  $C_{max}$  increased 1.7-fold and AUC<sub>inf</sub> decreased by 27%, respectively. A moderate CYP3A inducer (efavirenz) is predicted to decrease ribociclib  $C_{max}$  and AUC by 37% and 60%, respectively.

#### Drugs that are Affected by KISQALI

*CYP3A4 and CYP1A2 Substrates:* A drug interaction trial in healthy subjects was conducted as a cocktail study with midazolam (sensitive CYP3A4 substrate) and caffeine (sensitive CYP1A2 substrate). Compared to midazolam and caffeine alone, multiple doses of ribociclib (400 mg once daily for 8 days) increased midazolam  $C_{max}$  and AUC<sub>inf</sub> by 2.1-fold and 3.8-fold, respectively. Administration of ribociclib at 600 mg once daily is predicted to increase midazolam  $C_{max}$  and AUC by 2.4-fold and 5.2-fold, respectively. The effect of multiple doses of 400 mg ribociclib on caffeine was minimal, with  $C_{max}$  decreased by 10% and AUC<sub>inf</sub> increased slightly by 20%. Only weak inhibitory effects on CYP1A2 substrates are predicted at 600 mg ribociclib once daily dose.

*Gastric pH-elevating Agents:* Coadministration of ribociclib with drugs that elevate the gastric pH was not evaluated in a clinical trial; however, altered ribociclib absorption was not identified in a population PK analysis and was not predicted using physiology based PK models.

*Letrozole:* Data from a clinical trial in patients with breast cancer and population PK analysis indicated no drug interaction between ribociclib and letrozole following coadministration of the drugs.

*Anastrozole:* Data from a clinical trial in patients with breast cancer indicated no clinically relevant drug interaction between ribociclib and anastrozole following coadministration of the drugs.

*Exemestane:* Data from a clinical trial in patients with breast cancer indicated no clinically relevant drug interaction between ribociclib and exemestane following coadministration of the drugs.

*Fulvestrant*: Data from a clinical trial in patients with breast cancer indicated no clinically relevant effect of fulvestrant on ribociclib exposure following coadministration of the drugs.

*Tamoxifen:* KISQALI is not indicated for concomitant use with tamoxifen. Data from a clinical trial in patients with breast cancer indicated that tamoxifen  $C_{max}$  and AUC increased approximately 2-fold following coadministration of 600 mg ribociclib.

#### In vitro Studies

*Effect of ribociclib on CYP Enzymes: In vitro*, ribociclib was a reversible inhibitor of CYP1A2, CYP2E1 and CYP3A4/5 and a time-dependent inhibitor of CYP3A4/5, at clinically relevant concentrations. *In vitro* evaluations indicated that KISQALI has no potential to inhibit the activities of CYP2A6, CYP2B6, CYP2C8, CYP2C9, CYP2C19, and CYP2D6 at clinically relevant concentrations. It has no potential for time-dependent inhibition of CYP1A2, CYP2C9, and CYP2D6, and no induction of CYP1A2, CYP2B6, CYP2C9 and CYP3A4 at clinically relevant concentrations.

*Effect of ribociclib on Transporters: In vitro* evaluations indicated that KISQALI has a low potential to inhibit the activities of drug transporters P-gp, OATP1B1/B3, OCT1, MATEK2 at clinically relevant concentrations. KISQALI may inhibit BCRP, OCT2, MATE1, and human BSEP at clinically relevant concentrations.

*Effect of Transporters on ribociclib:* Based on *in vitro* data, P-gp and BCRP mediated transport are unlikely to affect the extent of oral absorption of ribociclib at therapeutic doses. Ribociclib is not a substrate for hepatic uptake transporters OATP1B1/1B3 or OCT-1 *in vitro*.

# 13 NONCLINICAL TOXICOLOGY

# 13.1 Carcinogenesis, Mutagenesis, Impairment of Fertility

Carcinogenesis studies have not been conducted with ribociclib.

Ribociclib was not mutagenic in an *in vitro* bacterial reverse mutation (Ames) assay or clastogenic in an *in vitro* human lymphocyte chromosomal aberration assay or an *in vivo* rat bone marrow micronucleus assay.

In a fertility and early embryonic development study, female rats received oral doses of ribociclib for 14 days prior to mating through the first week of pregnancy. Ribociclib did not affect reproductive function, fertility or early embryonic development at doses up to 300 mg/kg/day (approximately 0.6 times the clinical exposure in patients at the highest recommended dose of 600 mg/day based on AUC).

A fertility study in male rats has not been performed with ribociclib. In repeat-dose toxicity studies with oral administration of ribociclib daily for 3 weeks on /1 week off in rats up to 26 weeks duration and dogs up to 39 weeks duration, atrophic changes in testes were reported. Findings included degeneration of seminiferous tubular epithelia in the testes and hypospermia and luminal cellular debris in the epididymides of rats and dogs and vacuolation of epithelia in the epididymides of rats. These findings were observed at doses  $\geq 75$  mg/kg in rats and  $\geq 1$  mg/kg in dogs which resulted in systemic exposures that were 1.4 and 0.03 times the human exposure at the highest recommended daily dose of 600 mg/day based on AUC, respectively. These effects can be linked to a direct anti-proliferative effect on the testicular germ cells resulting in atrophy of the seminiferous tubules and showed a trend towards reversibility in rats and dogs after a four-week non-dosing period.

# 13.2 Animal Toxicology and/or Pharmacology

*In vivo* cardiac safety studies in dogs demonstrated dose and concentration related QTc interval prolongation at an exposure similar to patients receiving the recommended dose of 600 mg. There is a potential to induce incidences of premature ventricular contractions (PVCs) at elevated exposures (approximately 5-fold the anticipated clinical C<sub>max</sub>).

# 14 CLINICAL STUDIES

# MONALEESA-2: KISQALI in Combination with Letrozole

# Postmenopausal women with HR-positive, HER2-negative advanced or metastatic breast cancer for initial endocrine based therapy

MONALEESA-2 was a randomized, double-blind, placebo-controlled, multicenter clinical study of KISQALI plus letrozole vs. placebo plus letrozole conducted in postmenopausal women with HR-positive, HER2-negative, advanced breast cancer who received no prior therapy for advanced disease.

A total of 668 patients were randomized to receive either KISQALI plus letrozole (n = 334) or placebo plus letrozole (n = 334), stratified according to the presence of liver and/or lung metastases. Letrozole 2.5 mg was given orally once daily for 28 days, with either KISQALI 600 mg or placebo orally once daily for 21 consecutive days followed by 7 days off until disease progression or unacceptable toxicity. The major efficacy outcome measure for the study was investigator-assessed progression-free survival (PFS) using Response Evaluation Criteria in Solid Tumors (RECIST) v1.1.

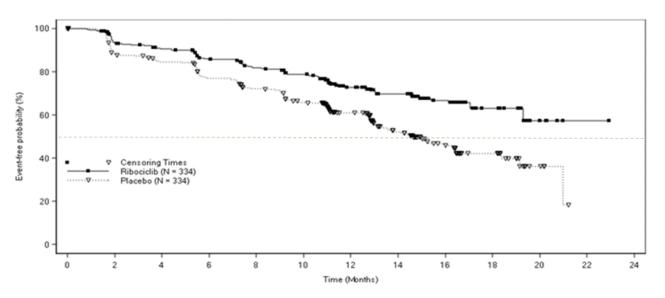
Patients enrolled in MONALEESA-2 had a median age of 62 years (range 23 to 91) and 45% of patients were older than 65. The majority of patients were White (82%), and all patients had an ECOG performance status of 0 or 1. A total of 47% of patients had received chemotherapy and 51% had received antihormonal therapy in the neoadjuvant or adjuvant setting. Thirty-four percent (34%) of patients had *de novo* metastatic disease, 21% had bone only disease, and 59% had visceral disease.

The efficacy results from MONALEESA-2 are summarized in Table 12 and Figure 1. The results shown are from a preplanned interim efficacy analysis of PFS. Results were consistent across patient subgroups of prior adjuvant or neoadjuvant chemotherapy or hormonal therapies, liver and/or lung involvement, and bone-only metastatic disease. The PFS assessment based on a blinded independent central radiological review was consistent with investigator assessment. At the time of the PFS analysis, 6.5% of patients had died, and overall survival data were immature.

#### Table 12: Efficacy Results – MONALEESA-2 (Investigator Assessment, Intent-to-Treat Population)

	KISQALI + letrozole	Placebo + letrozole	
Progression-free survival	N = 334	N = 334	
Events (%)	93 (27.8)	150 (44.9)	
Median (months, 95% CI)	NR (19.3 – NR)	14.7 (13.0 – 16.5)	
Hazard Ratio (95% CI)	0.556 (0.429 to 0.720)		
p-value	< 0.0001 <sup>a</sup>		
Overall Response Rate	N = 256	N = 245	
Patients with measurable disease (95% CI)	52.7 (46.6, 58.9)	37.1 (31.1, 43.2)	

# Figure 1 Kaplan-Meier Progression Free Survival Curves – MONALEESA-2 (Intent-to-Treat Population)



# **MONALEESA-7: KISQALI in Combination with an Aromatase Inhibitor**

# *Pre/perimenopausal patients with HR-positive, HER2-negative advanced or metastatic breast cancer for initial endocrine based therapy*

MONALEESA-7 was a randomized, double-blind, placebo-controlled study of KISQALI plus either a non-steroidal aromatase inhibitor (NSAI) or tamoxifen and goserelin vs. placebo plus either a NSAI or tamoxifen and goserelin conducted in pre/perimenopausal women with HR-positive, HER2-negative, advanced breast cancer who received no prior endocrine therapy for advanced disease.

A total of 672 patients were randomized to receive KISQALI plus NSAI or tamoxifen plus goserelin (n = 335) or placebo plus NSAI or tamoxifen plus goserelin (n = 337), stratified according to the presence of liver and/or lung metastases, prior chemotherapy for advanced disease and endocrine combination partner (tamoxifen and goserelin vs. NSAI and goserelin). NSAI (letrozole 2.5 mg or anastrozole 1 mg) or tamoxifen 20 mg were given orally once daily on a continuous daily schedule, goserelin was administered as a sub-cutaneous injection on Day 1 of each 28 day cycle, with either KISQALI 600 mg or placebo orally once daily for 21 consecutive days followed by 7 days off until disease progression or unacceptable toxicity. The major efficacy outcome measure for the study was investigator-assessed progression-free survival (PFS) using Response Evaluation Criteria in Solid Tumors (RECIST) v1.1.

Patients enrolled in MONALEESA-7 had a median age of 44 years (range 25 to 58) and were primarily Caucasian (58%), Asian (29%), or Black (3%). Nearly all patients (99%) had an ECOG performance status of 0 or 1. Of the 672 patients, 33% had received chemotherapy in the adjuvant vs. 18% in the neoadjuvant setting and 40% had received endocrine therapy in the adjuvant vs. 0.7% in the neoadjuvant setting prior to study entry. Forty percent (40%) of patients had *de* 

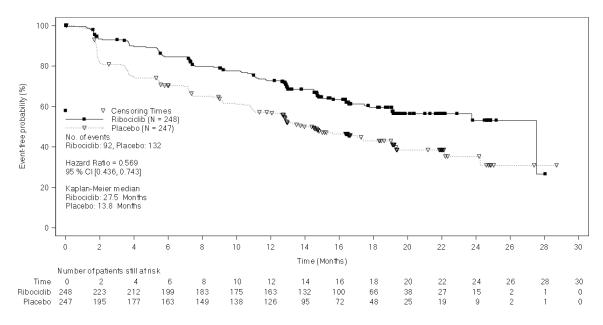
*novo* metastatic disease, 24% had bone only disease, and 57% had visceral disease. Demographics and baseline disease characteristics were balanced and comparable between study arms, and endocrine combination partner.

The efficacy results from a pre-specified subgroup analysis of 495 patients who had received KISQALI or placebo with NSAI plus goserelin are summarized in Table 13 and Figure 2. Consistent results were observed in stratification factor subgroups of disease site and prior chemotherapy for advanced disease. Overall survival data were immature with 13% deaths.

Table 13: Efficacy Results – MONALEESA-7 (NSAI, Investigator Assessment)

	KISQALI + NSAI + goserelin	Placebo + NSAI + goserelin
Progression-free survival	N = 248	N = 247
Events (n, %)	92 (37.1%)	132 (53.4%)
Median (months, 95% CI)	27.5 (19.1, NR)	13.8 (12.6, 17.4)
Hazard Ratio (95% CI)	0.569 (0.436, 0.743)	
Overall Response Rate*	N = 192	N = 199
Patients with measurable disease (95% CI)	50.5 (43.4, 57.6)	36.2 (29.5, 42.9)
NR = not reached	1	
Based on confirmed responses		

# Figure 2 Kaplan-Meier Progression Free Survival Curves – MONALEESA-7 (NSAI, Investigator Assessment)



# **MONALEESA-3: KISQALI in Combination with Fulvestrant**

Postmenopausal women with HR-positive, HER2-negative advanced or metastatic breast cancer for initial endocrine based therapy or after disease progression on endocrine therapy

MONALEESA-3 was a randomized double-blind, placebo-controlled study of ribociclib in combination with fulvestrant for the treatment of postmenopausal women with hormone receptor positive, HER2-negative, advanced breast cancer who have received no or only one line of prior endocrine treatment.

A total of 726 patients were randomized in a 2:1 ratio to receive KISQALI 600 mg and fulvestrant (n = 484) or placebo and fulvestrant (n = 242), stratified according to the presence of liver and/or lung metastases and prior endocrine therapy for advanced or metastatic disease. Fulvestrant 500 mg was administered intramuscularly on Days 1, 15, 29, and once monthly thereafter, with either KISQALI 600 mg or placebo given orally once daily for 21 consecutive days followed by 7 days off until disease progression or unacceptable toxicity. The major efficacy outcome measure for the study was investigator-assessed progression-free survival (PFS) using Response Evaluation Criteria in Solid Tumors (RECIST) v1.1.

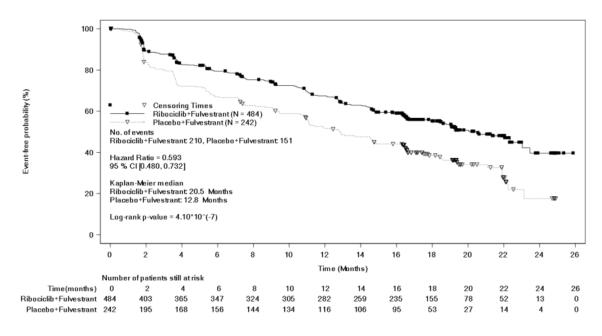
Patients enrolled in this study had a median age of 63 years (range 31 to 89). Of the patients enrolled, 47% were 65 years and older, including 14% age 75 years and older. The patients enrolled were primarily Caucasian (85%), Asian (9%), and Black (0.7%). Nearly all patients (99.7%) had an ECOG performance status of 0 or 1. First and second line patients were enrolled in this study (of which 19% had *de novo* metastatic disease). Forty-three percent (43%) of patients had received chemotherapy in the adjuvant vs. 13% in the neoadjuvant setting and 59% had received endocrine therapy in the adjuvant vs. 1% in the neoadjuvant setting prior to study entry. Twenty-one percent (21%) of patients had bone only disease and 61% had visceral disease. Demographics and baseline disease characteristics were balanced and comparable between study arms.

The efficacy results from MONALEESA-3 are summarized in Table 14 and Figure 3. Consistent results were observed in stratification factor subgroups of disease site and prior endocrine treatment for advanced disease. At the time of the PFS analysis, 17% of patients had died, and overall survival data were immature.

 Table 14: Efficacy Results – MONALEESA-3 (Investigator Assessment, Intent-to-Treat Population)

	KISQALI + Fulvestrant	Placebo + Fulvestrant	
Progression-free survival	N = 484	N = 242	
Events (n, %)	210 (43.4%)	151 (62.4%)	
Median (months, 95% CI)	20.5 (18.5, 23.5)	12.8 (10.9, 16.3)	
Hazard Ratio (95% CI)	0.593 (0.480 to 0.732)		
p-value <sup>a</sup>	< 0.0001		
Overall Response Rate*	N = 379	N = 181	
Patients with measurable disease (95% CI)	40.9 (35.9, 45.8)	28.7 (22.1, 35.3)	

#### Figure 3 Kaplan-Meier Progression Free Survival Curves – MONALEESA-3 (Investigator assessment)



# 16 HOW SUPPLIED/STORAGE AND HANDLING

# KISQALI (ribociclib) Tablets

Each film-coated tablet contains 200 mg of ribociclib free base.

Light greyish violet, round, curved with beveled edge, debossed with "RIC" on one side and "NVR" on the other side; available in:

Blister pack (21 tablets) – each blister pack contains 21 tablets (200 mg per tablet) (600 mg daily dose) Outer container - 3 Blister packs per outer container NDC 0078-0874-63

Blister pack (14 tablets) – each blister pack contains 14 tablets (200 mg per tablet) (400 mg daily dose) Outer container - 3 Blisters packs per outer container NDC 0078-0867-42

Blister pack (21 tablets) – each blister pack contains 21 tablets (200 mg per tablet) (200 mg daily dose) Outer container – 1 Blister pack per outer container NDC 0078-0860-01

Store at 20°C to 25°C (68°F to 77°F). Store in the original package.

# 17 PATIENT COUNSELING INFORMATION

Advise the patient to read the FDA-approved patient labeling (Patient Information).

#### QT Prolongation

Inform patients of the signs and symptoms of QT prolongation. Advise patients to contact their healthcare provider immediately for signs or symptoms of QT prolongation [see Warnings and Precautions (5.1, 5.2)].

#### Hepatobiliary Toxicity

Inform patients of the signs and symptoms of hepatobiliary toxicity. Advise patients to contact their healthcare provider immediately for signs or symptoms of hepatobiliary toxicity [see Warnings and Precautions (5.3)].

#### Neutropenia

Advise patients of the possibility of developing neutropenia and to immediately contact their healthcare provider should they develop a fever, particularly in association with any suggestion of infection [see Warnings and Precautions (5.4)].

#### Embryo-Fetal Toxicity

Advise females of reproductive potential of the potential risk to a fetus and to use effective contraception during KISQALI therapy and for at least 3 weeks after the last dose. Advise females to contact their healthcare provider if they become pregnant, or if pregnancy is suspected, during treatment with KISQALI [see Warnings and Precautions (5.5) and Use in Specific Populations (8.1, 8.3)].

#### Lactation

Advise lactating women not to breastfeed during treatment with KISQALI and for at least 3 weeks after the last dose [see Use in Specific Populations (8.2)].

#### Drug Interactions

- Inform patients to avoid grapefruit or grapefruit juice while taking KISQALI [see Drug Interactions (7.1)].
- Inform patients to avoid strong CYP3A inhibitors, strong CYP3A inducers, and drugs known to prolong the QT interval *[see Drug Interactions (7.1, 7.2, 7.4)]*.

#### Dosing

- Instruct patients to take the doses of KISQALI at approximately the same time every day and to swallow whole (do not chew, crush, or split them prior to swallowing) [see Dosage and Administration (2.1)].
- If patient vomits or misses a dose, advise the patient to take the next prescribed dose at the usual time [see Dosage and Administration (2.1)].
- Advise the patient that KISQALI may be taken with or without food [see Dosage and Administration (2.1)].

Distributed by: Novartis Pharmaceuticals Corporation East Hanover, New Jersey 07936

© Novartis

T2018-104 July 2018

#### PATIENT INFORMATION KISQALI<sup>®</sup> (kis kah' lee) (ribociclib) tablets

# What is the most important information I should know about KISQALI? KISQALI may cause serious side effects, including:

- Heart rhythm problems (QT prolongation). KISQALI can cause a heart problem known as QT prolongation. This condition can cause an abnormal heartbeat and may lead to death. Your healthcare provider should check your heart and do blood tests before and during treatment with KISQALI. Tell your healthcare provider right away if you have a change in your heartbeat (a fast or irregular heartbeat), or if you feel dizzy or faint.
- Liver problems. KISQALI can cause serious liver problems. Your healthcare provider should do blood tests to check your liver before and during treatment with KISQALI. Tell your healthcare provider right away if you get any of the following signs and symptoms of liver problems:
  - yellowing of your skin or the whites of your eyes (jaundice)
    dark or brown (tea-colored) urine
- loss of appetite
- pain on the upper right side of your stomach area (abdomen)

feeling very tired

- bleeding or bruising more easily than normal
- Low white blood cell counts (neutropenia). Low white blood cell counts are very common when taking KISQALI and may result in infections that may be severe. Your healthcare provider should check your white blood cell counts before and during treatment with KISQALI. Tell your healthcare provider right away if you have signs and symptoms of low white blood cell counts or infections such as fever and chills.
- Your healthcare provider may tell you to decrease your dose, temporarily stop or completely stop taking KISQALI if you develop certain serious side effects during treatment with KISQALI.

See "What are the possible side effects of KISQALI?" for more information about side effects.

# What is KISQALI?

KISQALI is a prescription medicine used in combination with:

- an aromatase inhibitor to treat pre/perimenopausal or postmenopausal women with hormone receptor (HR)-positive, human epidermal growth factor receptor 2 (HER2)-negative breast cancer that has spread to other parts of the body (metastatic), as the first endocrine based therapy; or
- fulvestrant to treat postmenopausal women with HR-positive, HER2-negative metastatic breast cancer as the first endocrine based therapy or with disease progression following endocrine therapy.

It is not known if KISQALI is safe and effective in children.

#### What should I tell my healthcare provider before taking KISQALI? Before you take KISQALI, tell your healthcare provider if you:

- have any heart problems, including heart failure, irregular heartbeats, and QT prolongation
- have ever had a heart attack
- have a slow heartbeat (bradycardia)
- have problems with the amount of potassium, calcium, phosphorus, or magnesium in your blood
- have fever, chills, or any other signs or symptoms of infection
- have liver problems
- have any other medical conditions
- are pregnant, or plan to become pregnant. KISQALI can harm your unborn baby.
  - If you are able to become pregnant, your healthcare provider should do a pregnancy test before you start treatment with KISQALI.
  - Females who are able to become pregnant and who take KISQALI should use effective birth control during treatment and for at least 3 weeks after the last dose of KISQALI.
  - Talk to your healthcare provider about birth control methods that may be right for you during this time.
  - $\circ~$  If you become pregnant or think you are pregnant, tell your healthcare provider right away.
- are breastfeeding or plan to breastfeed. It is not known if KISQALI passes into your breast milk. Do not breastfeed during treatment with KISQALI and for at least 3 weeks after the last dose of KISQALI.

**Tell your healthcare provider about all of the medicines you take,** including prescription and over-the-counter medicines, vitamins, and herbal supplements. KISQALI and other medicines may affect each other causing side effects. Know the medicines you take. Keep a list of them to show your healthcare provider or pharmacist when you get a new medicine.

#### How should I take KISQALI?

- Take KISQALI exactly as your healthcare provider tells you.
- Do not change your dose or stop taking KISQALI unless your healthcare provider tells you.
- Take KISQALI each day at about the same time, preferably in the morning.
- You may take KISQALI with or without food.
- Swallow KISQALI tablets whole. Do not chew, crush, or split KISQALI tablets before swallowing them.
- Do not take any KISQALI tablets that are broken, cracked, or that look damaged. If you miss a dose of KISQALI or vomit after taking a dose of KISQALI, do not take another dose on that day. Take your next dose at your regular time.
- If you take too much KISQALI, call your healthcare provider right away or go to the nearest hospital emergency room.
- Inform your healthcare provider if you are pre- or perimenopausal.

# What should I avoid while taking KISQALI?

Avoid eating grapefruit and drinking grapefruit juice during treatment with KISQALI since these may increase the amount of KISQALI in your blood.

#### What are the possible side effects of KISQALI?

KISQALI may cause serious side effects, including:

• See "What is the most important information I should know about KISQALI?"

#### The most common side effects of KISQALI include:

•

neutropeniadiarrhea

headache

nausealeukopenia

constipation

- infectionsvomitingrash

- •
- hair loss cough

fatique

KISQALI may cause fertility problems if you are male and take KISQALI. This may affect your ability to father a child. Talk to your healthcare provider if this is a concern for you.

Tell your healthcare provider if you have any side effect that bothers you or that does not go away.

These are not all of the possible side effects of KISQALI. For more information, ask your healthcare provider or pharmacist.

Call your doctor for medical advice about side effects. You may report side effects to FDA at 1-800-FDA-1088.

#### How should I store KISQALI?

- Store KISQALI at 68°F to 77°F (20°C to 25°C).
- Keep KISQALI in the original container.

#### Keep KISQALI and all medicines out of the reach of children.

# General information about the safe and effective use of KISQALI.

Medicines are sometimes prescribed for purposes other than those listed in a Patient Information leaflet. Do not use KISQALI for a condition for which it was not prescribed. Do not give KISQALI to other people, even if they have the same symptoms you have. It may harm them. You can ask your pharmacist or healthcare provider for more information about KISQALI that is written for health professionals.

#### What are the ingredients in KISQALI?

#### Active ingredient: ribociclib

**Inactive ingredients:** colloidal silicon dioxide, crospovidone, hydroxypropylcellulose, magnesium stearate and microcrystalline cellulose. The film-coating contains iron oxide black, iron oxide red, lecithin (soya), polyvinyl alcohol (partially hydrolyzed), talc, titanium dioxide, and xanthan gum.

Distributed by: Novartis Pharmaceuticals Corporation East Hanover, New Jersey 07936

© Novartis

T2018-105

For more information, go to www.KISQALI.COM or call 1-844-KISQALI (1-844-547-7254).

This Patient Information has been approved by the U.S. Food and Drug Administration.

Revised: July 2018